


FOREST RIVER BUS

STARCRAFT | Allstar







SAFETY. PERFORMANCE. DURABILITY.

The Starcraft Allstar remains one of the best-selling shuttle buses in the market. Standard equipment includes a backup camera for safety and 4-inch low standard floor wheel wells for passenger seating comfort, making the Allstar a great addition to your fleet.





16

20

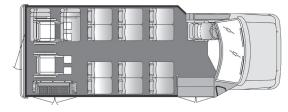
12 passenger + 2 wheelchair w/foldaway seats + driver


16 passenger + 2 wheelchair w/foldaway seats + driver

20 passenger w/interior luggage + driver

K & Ř

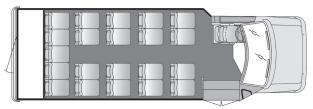
k 🛯 k















21 passenger w/rear luggage + driver k 🛯 🕏




25 passenger + driver Ŀ Ś





Length	20'	22'	24'	25'
Wheelbase	138"	158"	158″	190"
Chassis	E350	E450	E450	E450
Engine	7.3L Gas	7.3L Gas	7.3L Gas	7.3L Gas
GVWR	11,500 lb.	12,500 lb.	14,5000 lb.	14,500 lb.
Passenger Capacity [*]	17	21	21	25
Overall Width	96"	96"	96"	96"
Overall Height	115"	115"	116"	116"
Interior Width	93"	93"	93"	93"
Interior Height	80"	80"	80"	80"
Ground to Int. Floor	30"	30"	30"	30"
Ground to 1st Step	12"	12"	12"	12"
Step Riser	9"	9"	9"	9"
Step Tread	11.5"	11.5"	11.5"	11.5"
Step Width	35.75"	35.75"	35.75"	35.75"
Entry Door Clear Opening w/One Grab Rail	31"	31"	31"	31"
Entry Door Clear Opening w/Two Grab Rails	30"	30"	30"	30"

 $^{\star}\mathrm{All}$ passenger capacities are references and subject to final weight analysis



Standard Exterior **Feature Highlights**

- Fully welded steel cage construction meeting all applicable FMVSS requirements
- "Starview" drivers visibility window in front of entry door
- Electric actuated passenger entry door with full length glass
- 36" wide x 36" high upper double T-Slider tempered safety glass windows with climate control tint
- Black powder coated steel rear bumper
- Rear mud flaps

Μ

- Pre-painted white aluminum sidewall and skirts
- Fiberglass front and rear caps
- One-piece seamless FRP (fiberglass reinforced plastic) roof
- Breakaway rearview mirrors with built-in convex
- Sealed LED stop, tail, and turn signal lights with LED back-up lights
- LED front and rear marker lights
- Exterior graphics package available in three colors (blue, green or burgundy)

MODELl

Standard Interior Feature Highlights

- 93" interior width
- 80" interior floor to ceiling height with standard floor (raised floor is 75")
- Floor and wall seat track for flexible seating
- Black slip resistant floor covering
- 5/8" exterior grade plywood flooring
- Ceiling and rear wall fabric for sound abatement
- FRP (fiberglass reinforced plastic) sidewalls for ease of cleaning
- White step nosing
- 1.25" left hand vertical passenger assist rail at entry door
- Intermotive FlexTech Electrical System
- LED entry door step well lights
- LED driver and passenger area lighting
- Non-retractable seat belts

Popular Option Highlights

- Stainless steel wheel inserts
- Luggage Storage areas (overhead luggage racks with reading lights, interior luggage racks, rear luggage area)
- Rear emergency door with window(s)
- Passenger area rear heat and air conditioning
- Passenger grab rails
- Padded vinyl or cloth walls and ceiling
- Audio and video systems
- Mid back or high back seating
- ADA and FMVSS compliant wheel chair lifts and securement systems
- Fiberglass side walls and skirts

© 2023 Forest River Bus, LLC. All information contained on this website is believed to be accurate at the time of publication. However, during the model year, it may be necessary to make revisions, and Forest River Bus reserves the right to make changes without notice, including prices, colors, materials, equipment, and specifications, as well as the addition of new models and the discontinuance of models shown on this website. Therefore, please consult with your Forest River Bus dealer and confirm the existence of any material, design, or specifications before your purchase.

- (888) 633-8380 | MODEL1.COM