

FOREST RIVER BUS

STARTRANS BUS Senator II HD





(888) 633-8380 | MODEL1.COM



PASSENGER COMFORT AND PROTECTION.

Performance is not measured by how fast the bus will go, but rather by its passenger comfort and protection. The Senator II HD, with its rock-solid, steel cage frame offers passengers the best protection possible. Built on Ford's F550 chassis, the Senator II HD utilizes straight wall construction and features a wide aisle to maximize shoulder space, giving your passengers the comfort, they expect and deserve.

PASSENGERS

BUS LENGTH

BUS CHASSIS

WHEELCHAIR









Up to 33

28' - 32'

Ford F550

Side Access

24

24 passenger + 2 wheelchair w/flip seats + driver





24

24 passenger + 2 wheelchair w/foldaway seats + driver






24

24 passenger w/rear luggage + driver





28

24 passenger w/rear luggage + driver

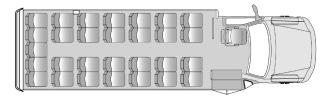




29

29 passenger + driver

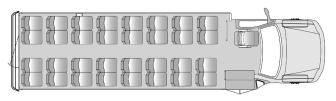




32

32 passenger + driver





| Length | | | | |
|---|--|--|--|--|
| Wheelbase | | | | |
| Chassis | | | | |
| Engine | | | | |
| GVWR | | | | |
| Passenger Capacity* | | | | |
| Overall Width | | | | |
| Overall Height | | | | |
| Interior Width | | | | |
| Interior Height | | | | |
| Ground to Int. Floor | | | | |
| Ground to 1st Step | | | | |
| Step Riser | | | | |
| Step Tread | | | | |
| Step Width | | | | |
| Entry Door Clear Opening w/One Grab Rail | | | | |
| Entry Door Clear Opening w/Two Grab Rails | | | | |
| | | | | |

| 28' | 30' | 32' |
|----------------------|----------------------|----------------------|
| 205" | 217" | 238" |
| Ford F550 | Ford F550 | Ford F550 |
| 7.3L Gas/6.7L Diesel | 7.3L Gas/6.7L Diesel | 7.3L Gas/6.7L Diesel |
| 19,500 lb. | 19,500 lb. | 19,500 lb. |
| 25 | 29 | 33 |
| 96" | 96" | 96" |
| 123" | 123" | 123" |
| 93" | 93" | 93" |
| 78" | 78" | 78" |
| 30.5" | 30.5" | 30.5" |
| 10.5" | 10.5" | 10.5" |
| 10" | 10" | 10" |
| 11.5 | 11.5" | 11.5" |
| 35.75" | 35.75" | 35.75" |
| 31" | 31" | 31" |
| 30" | 30" | 30" |
| | | |

 $^{^\}star \text{All}$ passenger capacities are references and subject to final weight analysis













Standard Exterior Feature Highlights

- Fully welded aluminized steel cage construction with laminated sidewall structure meeting all applicable FMVSS requirements
- "Starview" drivers visibility window in front of entry door
- Electric actuated passenger entry door with full length glass
- 36" wide x 36" high upper double T-Slider tempered safety glass windows with climate control tint
- Black powder coated steel rear bumper
- Rear mud flaps
- Pre-painted white galvanized steel sidewalls and skirts
- Fiberglass front and rear caps
- One-piece seamless FRP (fiberglass reinforced plastic) roof
- Breakaway rearview mirrors with convex
- Sealed LED stop, tail, and turn signal lights with reverse lights
- Exterior LED front and rear marker lights

Standard Interior Feature Highlights

- 93" interior width
- 80" interior floor to ceiling height with standard floor (raised floor is 75")
- Floor and wall seat track for flexible seating
- Black slip resistant floor covering
- White step nosing at passenger entry door
- 5/8" exterior grade plywood flooring
- Ceiling and rear wall fabric for sound abatement
- White step nosing at passenger entry door
- 1.25" left hand vertical passenger assist rail at entry door
- Intermotive FlexTech Electrical System
- LED Entry door step well lights
- LED driver and passenger area lighting
- Non-retractable seat belts

Popular Option Highlights

- Stainless steel wheel inserts
- Luggage storage areas (overhead luggage racks with reading lights, interior luggage racks, rear luggage area)
- Rear emergency door with window(s)
- Passenger area rear heat and air conditioning
- Complete rubber flooring
- Passenger grab rails
- Padded vinyl or FRP walls and ceiling
- Fiberglass side walls and skirts
- Audio and video systems
- Mid back or high back seating
- ADA and FMVSS compliant wheel chair lifts and securement systems



(888) 633-8380 | MODEL1.COM

© 2023 Forest River Bus, LLC. All information contained on this website is believed to be accurate at the time of publication. However, during the model year, it may be necessary to make revisions, and Forest River Bus reserves the right to make changes without notice, including prices, colors, materials, equipment, and specifications, as well as the addition of new models and the discontinuance of models shown on this website. Therefore please consult with your Forest River Bus dealer and confirm the existence of any material, design, or specifications before your purchase.